SAPUL CAFFEEDEN

CHEM-TECH SERIES XPV PERISTALTIC METERING PUMPS

The Chem-Tech Series XPV pump combines the best in variable speed peristaltic pump technology with state of the art control electronics, providing unparalleled performance, control, and value. The Series XPV represents the leading edge of microprocessor performance management that allows a variety of choices of input signal types, and onboard timer programs to customize this pump to any application. Of course, this pump is as rugged and reliable as its fixed speed siblings, the XPF and the XPA.





FEATURES

- · Variable Speed Motor.
- · Fully Scalable 4-20mA Input.
- · Hall Effect Input.
- · Contacting Head Water Meter Input.
- Flow Totalization. Accurately reports the volume pumped at the touch of a button.
- · Cycle Timer. Run automatically at set intervals.
- · Daily Timer. Inject chemical based on days of the week.
- · LCD Display. Simple, intuitive program selections and clearly displays operating parameters
- Duplex Head Models. Two pump heads to deliver twice the flow, or the rated flow of two different chemicals simultaneously.
- Tubing Materials. Standard Norprene tube material in Low Pressure ratings extended tube life, High Pressure ratings - meet demanding system requirements. Fluran tubing - greater chemical resistance: contact Technical Service for compatibility.

BENEFITS

- · Reliable metering performance.
- · Mixed fluid capable. Inherently degassing.
- · Extended tube life.
- · Rugged, sealed gear train.
- · Easy tube change-out.
- Self priming.
- · Chemical resistant materials.
- · Simple installation

MODEL SELECTION

Model	Flow	Pressure Rating - PSI (BAR)					
		Single Head Options			Duplex	Tube Size	Motor Speed (RPM)
		"H" Tube	"L" Tube	"F" Tube	"L" Tube		(IXI III)
XP008	8 GPD (1.3 LPH)	125 (8.6)	80 (5.5)	60 (4.1)	80 (5.5)	2	
XP017	17 GPD (2.7 LPH)	110 (7.6)	70 (4.8)	50 (3.4) ¹	70 (4.8)	3	65 Max
XP033	33 GPD (5.2 LPH)	100 (5.9)	50 (3.4)	40 (2.8)2	50 (3.4)	4	7
XP055	55 GPD (8.7 LPH)	80 (5.5)	40 (2.8)		40 (2.8)	6	60 Max
XP100	100 GPD (15.8 LPH)		25 (1.7)		25 (1.7)	8	00 IVIAX

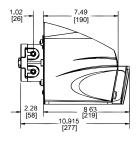
¹ Max flow rate is 15 GPD (2.4 LPH) with Fluran tube.

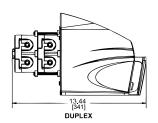
ENGINEERING DATA

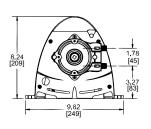
Data	Variable Input				
Drive	Duplex Head				
Tubing					
Norprene Low Pressure	1/4" or 3/8" Tube Fittings				
Norprene High Pressure	1/4" or 3/8" Tube Fittings				
Fluran	1/4" or 3/8" Tube Fittings (Does not include strainer & Injector accessories)				
Viscosity Max CPS	300 CPS				
Turn- Down Ratio	100:1				
Enclosure	NEMA 3R / IP31 (In Horizontal Position)				
Dower Innut	115 VAC/60 HZ				
Power Input	230 VAC/50/60 HZ*				
Temperature Limitations	104°F / 40°C max.				
Shipping Weight	8 lbs. / 3.63kg.				
Approvals	Conforms to ANSI/NSF STD. 50 Equipment for swimming pools, spas, hot tubs, and other recreational water facilities.				

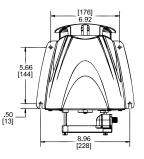
^{*50} HZ:Rated for intermittent duty only. Continuous duty is not recommended.

DIMENSIONS All dimensions are in inches











27101 Airport Road Punta Gorda, FL 33982 Tel: (941) 575-3800 Fax: (941) 575-4085 www.pulsatron.com





sales@novatech-usa.com www.novatech-usa.com

Tel: (866) 433-6682 Fax: (866) 433-6684 Fax: (281) 359-8538 Fax: (281) 359-0084



² Max flow rate is 28 GPD (4.4 LPH) with Fluran tube.